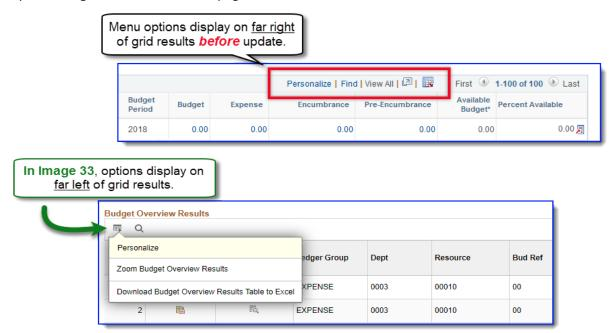


What's New in PeopleSoft FIN Image 33?

Change #1: Grid Action Menu on Budget Overview results page has changed.

The old options menu displayed at the far right of the grid results. In Image 33, these options display at the far left in the "Grid Option Menu.

Sample of **Budgets Overview Results** page

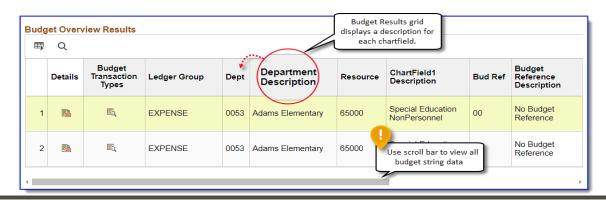


Change #2: All fields on Budget Overview Results are visible. This causes the user to

scroll horizontally to view complete row date.

Solution: Customize grid options by hiding Description fields.

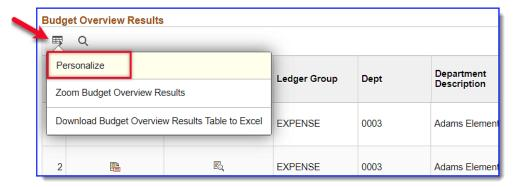
Sample of Budgets Overview Results



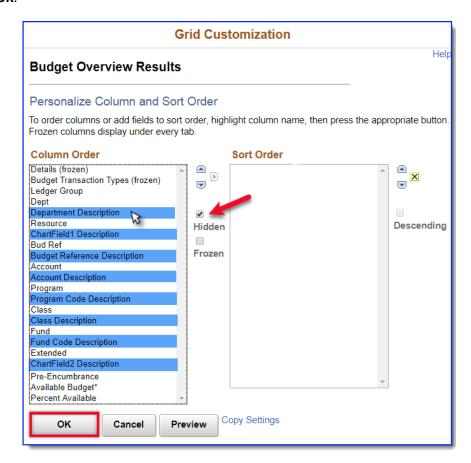


How to Hide Description fields

1. Select Personalize from Grid Option Menu.



- 2. Select each column to be hidden, click the **Hidden** toggle box.
- 3. Click OK.



See <u>How to Run the Budget Overview Job Aid</u> for complete instructions.